BENIN



Child Stunting and Overweight

Key figures and trends

MAY 2025

STUNTING

Progress towards World Health Assembly (WHA) Global Nutrition **stunting target.**



- Prevalence of stunting among children under five years old has fallen slightly since 2012 but remains *very high*.
- Rates in Benin are very close to the UN regional average for Western Africa.
- Despite modest progress, Benin remains highly off-track from the WHA target for child stunting, with a **gap of 13.3** between projection and target.

Figure 1: Under-five stunting prevalence, Benin, 2005-2022 and projected to 2025

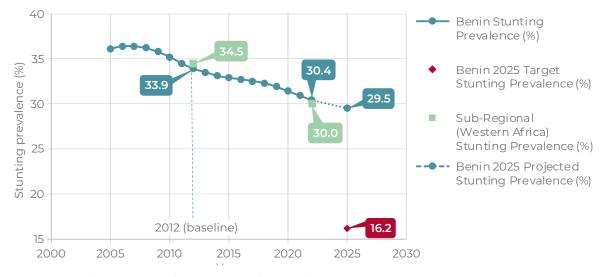



Table 1: Under-five (U5) Stunting Data Profile, Benin

Key Indicator	Value
Baseline Prevalence 2012 (%)	33.9
Baseline U5 Population 2012 (millions)	1.8
Baseline Stunting Burden 2012 (millions)	0.6
Current Prevalence 2022 (%)	30.4
Current U5 Population 2022 (millions)	2.15
U5 Population Growth Rate 2012-2022 (%)	21.6
Current AARR* (2012-2022)	1.0
Projected Prevalence 2025 (%)	29.5
Target Stunting Burden 2025 (millions)	0.36
Projected U5 Population 2025 (millions)	2.22
Target Prevalence 2025 (%)	16.2
Required AARR (2012-25)	5.7
Classification of Country's Progress	Off track – some progress

OVERWEIGHT

Progress towards World Health Assembly (WHA) Global Nutrition **overweight target.**



- Prevalence of overweight among children under five years old, while still *very low* in Benin, has risen since 2012.
- Rates in Benin remain below the regional average for Western Africa.
- Benin is off-track to meet the WHA target for child overweight, with a **gap of 0.8** between projection and target.

Figure 2: Under-five overweight prevalence, Benin, 2005-2022 and projected to 2025

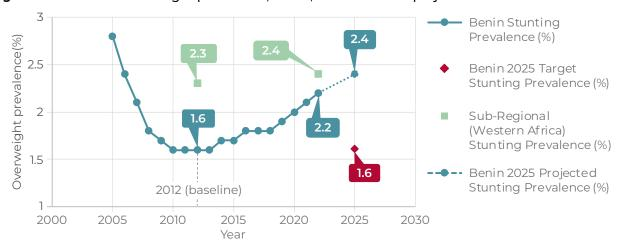


Table 2: Under-five (U5) Overweight Data Profile, Benin

Key Indicator	Value
Baseline Prevalence 2012 (%)	1.6
Current Prevalence 2022 (%)	2.2
Current AARR* (2012-2022)	-3.1
Projected Prevalence 2025 (%)	2.4
Target Prevalence 2025 (%)	1.6
Required AARR (2012-25)	0.0
Classification of Progress	Off track

^{*}AARR = Average Annual Rate of Reduction

Data sources: Joint Malnutrition Estimates for stunting and overweight prevalences. Population from United Nations World Population Prospects. Classifications of progress are aligned with UNICEF methodology and determined by current AARR thresholds.

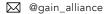
For more detail please see: Aggarwal, A, and Mishra NR. Progress on Selected World Health Assembly Nutrition Targets in Twelve Countries. Global Alliance for Improved Nutrition (GAIN). Working Paper #52. Geneva, Switzerland, 2025. DOI: https://doi.org/10.36072/wp.52

Healthier Diets. For all.

GAIN Benin

Haie vive C/7004 (Rue derrière la poste Cadjehoun), Cotonou, Bénin





X @GAINalliance

